





# **Louvred Opening Roofs**



- **>** 1800 007 321
- > apollopatios.com.au

Dynamically shelter your outdoor space with a Lumex Louvred Roofing System professionally installed by Apollo Patios.

With motorised rotating louvres you can easily adjust the amount of sunlight, airflow or rain entering your outdoor space. An optional Mobile App allows you to program the roofing to automatically adjust to changing weather conditions for the ultimate in lifestyle convenience.

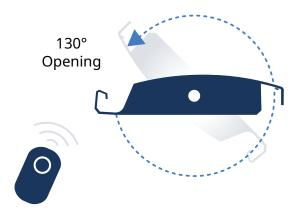


# **Privacy and Light Control**

The motor-driven rotating louvre blades can be positioned up to 130 degrees giving you precise control over the amount of light, shade or privacy you desire throughout the day.

An optional rain sensor automatically closes the roof when it begins to rain.

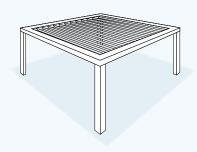
Integrated LED lighting options enable you to create the perfect ambiance at night.



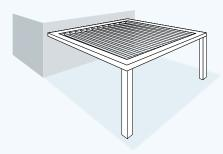


# **Configurations**

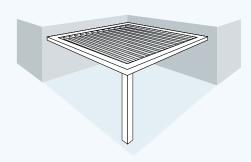
4 Posts - 0 Walls




2 Posts - 1 Wall



1 Post - 2 Walls



0 Post - 3/4 Wall



# **Featuring**



### **Strong Construction**

Structural profile thickness of 3 to 8mm.



#### **Quality Material**

High-grade sustainable aluminium and stainless steel componentry.



### Warranty

Standard 10 Year Warranty on Powder Coat.



#### **Smart Technology**

Rain sensors, LED downlight or striplights and APP Control available.



#### **Powder Coat Colours**

Comes in White or Monolith.

Custom colours are also available.\*





Custom Colours Available\*

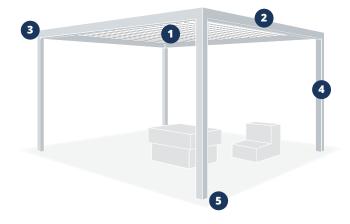
\* Surcharge applies for custom colours. Not all colours are available in every state. Contact your individual state for colour range. The colour when viewed online or colour swatches provided give an indication of colour only and may not be an exact representation of colour. We recommend checking your chosen colour against a sample of the product. Equivalent Colorbond® colour names listed are trademarks of Bluescope Steel Limited and used only for comparison.







# **Quality Materials**



LED Downlights or Striplights available

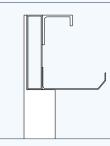






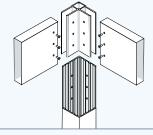
### **1** Louvre Blade Profiles

Flat straight lines giving your home a modern look. Rubber Seals for water tightness.



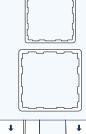
## 2 Gutters

Wide Gutter to reduce overflow.



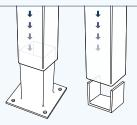
#### Surround Beam

255 x 50 Surround Beam and Corner Bracket.



#### Posts

Heavy duty Posts options: 120 x 120 x 8 (max length 3800) 150 x 150 x 4 (max length 5400)



### Base Plates

Heavy duty Base Plates.

To find out more visit apollopatios.com.au

